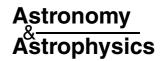
A&A 439, 1093–1098 (2005) DOI: 10.1051/0004-6361:20053123

© ESO 2005



Inhomogeneous distribution of mercury on the surfaces of rapidly rotating HgMn stars

O. Kochukhov¹, N. Piskunov¹, M. Sachkov², and D. Kudryavtsev³

- Department of Astronomy and Space Physics, Uppsala University, 751 20 Uppsala, Sweden e-mail: oleg@astro.uu.se
- ² Institute of Astronomy, Russian Academy of Sciences, Pyatnitskaya 48, 119017 Moscow, Russia
- Special Astrophysical Observatory, Russian Academy of Sciences, Nizhnij Arkhyz, 357147 Karachai-Cherkessian Republic, Russia

Received 24 March 2005 / Accepted 26 April 2005

Abstract. Starspots are usually associated with the action of magnetic fields at stellar surfaces. However, an inhomogeneous chemical distribution of mercury was found recently for the mercury-manganese (HgMn) star α And – a well-established member of a *non-magnetic* subclass of the chemically peculiar stars of the upper main sequence. In this study we present first results of the high-resolution survey of the Hg II 3984 Å resonance line in the spectra of rapidly rotating HgMn stars with atmospheric parameters similar to those of α And. We use spectrum synthesis modelling and take advantage of the Doppler resolution of stellar surfaces to probe the horizontal structure of mercury distribution. Clear signatures of spots are found in the Hg II 3984 Å line profiles of HR 1185 and HR 8723. Two observations of the latter star separated by two days give evidence for line profile variability. We conclude that inhomogeneous distribution of Hg is a common phenomenon for the rapidly rotating HgMn stars in the 13 000–13 800 K effective temperature range independent of the stellar evolutionary stage. These results establish the existence of a new class of spectrum variable spotted B-type stars. It is suggested that the observed Hg inhomogeneities arise from dynamical instabilities in the chemical diffusion processes and are unrelated to magnetic phenomena.

Key words. line: profiles – stars: atmospheres – stars: chemically peculiar – stars: individual: HR 1185 – stars: individual: HR 8723

1. Introduction

In several classes of the main sequence stars, surface structures are created and supported by a strong magnetic field. The Sun and late-type active stars show complex surface magnetic topologies where the field suppresses convective energy transport and creates cool dark spots. These structures evolve on a relatively short timescale, whereas the magnetic field itself is regenerated by a contemporary dynamo mechanism and undergoes quasi-periodic evolution during activity cycles lasting from a few years to decades. In contrast, some of the B, A, and F chemically peculiar stars have strong global, often dipolar, fields of ~1-10 kG strength, which do not change on short timescales and are believed to be fossil remnants from the epoch of stellar formation. These strong fields introduce anisotropy in the processes of radiative diffusion, resulting in depletion and accumulation of certain chemical elements in different depth layers and surface zones (Michaud et al. 1981). Since magnetic field geometry and uneven surface chemical distribution are generally non-symmetric with respect to the rotation axis, many upper main sequence magnetic stars exhibit rotational modulation of various magnetic field observables, line profiles, and brightness in broad photometric bands – a behaviour commonly described by *the oblique rotator model*.

Alongside the magnetic spotted chemically peculiar stars, there exists a group of mercury-manganese (HgMn) stars for which no solid evidence of a magnetic field is detected (Shorlin et al. 2002, and references therein). These objects are found within the main sequence band in the $T_{\rm eff}$ range between 10 500 and 15000 K and have extremely stable photospheres, providing one of the best astrophysical laboratories for investigation into radiative diffusion in stars. The variability phenomena associated with the oblique rotator framework have been neither unambiguously detected nor expected for the HgMn stars until recently. This paradigm had to be abandoned when convincing evidence for profile changes in the resonance Hg II 3984 Å line was revealed by the very high quality observations of the brightest HgMn star α And collected by Ryabchikova et al. (1999) and Adelman et al. (2002). The authors of the latter study demonstrate that the most likely interpretation of this variability is an inhomogeneous Hg surface distribution, coupled with the 2.382 day rotation period of the star. Doppler mapping of the mercury distribution in α And (Adelman et al. 2002) showed that this element is depleted

close to both rotation poles and is concentrated in a series of spots located at the stellar equator.

The discovery of Hg spots in the atmosphere of α And has challenged our understanding of the nature of HgMn stars and of the role of magnetic fields in creating stellar surface structures. In no classical magnetic A or B star with inhomogeneous chemical distributions could we find a spotted structure limited to just one chemical element and showing such a high degree of symmetry with respect to the stellar rotation axis. Adding to this puzzle, numerous high-precision spectropolarimetric observations of α And (Glagolevskij et al. 1985; Chountonov 2001; Wade et al. 2004) have failed to detect a magnetic field which could be responsible for the observed anomalous behaviour of Hg.

A clue to the nature of the α And phenomenon can be obtained by establishing its extent among other HgMn stars. This requires collecting high-resolution high S/N observations of Hg lines followed by a careful time-series analyses of the integral line profile characteristics, such as equivalent width, line depth, and central wavelength. A different and more sensitive type of observation can be performed for the rapidly rotating HgMn stars. In these objects the stellar line shapes are dominated by the rotational Doppler broadening, and spectral contribution of different surface zones could be resolved in the profiles of absorption lines. In this situation surface structures manifest themselves through significant deviation of the spectral line shapes from a pure rotational profile. The *Doppler* imaging method (Vogt & Penrod 1983) exploits these unique properties of the spectra of rapidly rotating stars and should be capable of establishing the presence of stellar surface inhomogeneities from a single high-quality recording of a spectral line profile.

In the present study we utilize the Doppler imaging principle and search for the signatures of mercury spots in the atmospheres of rapidly rotating HgMn stars with $T_{\rm eff}$ similar to that of α And. Using this approach we discover two HgMn stars with inhomogeneous surface distribution of Hg and demonstrate line profile variability for one of them.

2. Observations and data reduction

We recorded high-resolution spectra of rapidly rotating HgMn stars using the cross-dispersed Nasmyth Echelle Spectrometer (NES, Panchuk et al. 1999) installed at the 6-m telescope of the Russian Special Astrophysical Observatory. A sample of 6 bright (V = 5.45-6.05) HgMn stars was chosen according to the spectral classification in the SIMBAD database and from literature references. Catalogues of the projected rotational velocity measurements (Abt et al. 2002; Strom et al. 2003) were used to select HgMn stars with $v_e \sin i \gtrsim 50 \ \text{km s}^{-1}$. According to the literature references in SIMBAD and information in the relevant catalogues (Pourbaix et al. 2004), none of the program stars is known to be a spectroscopic binary.

Stellar observations were obtained during the period between July 28 and August 5, 2004. All program stars were observed once, except HR 8723 for which two spectra were obtained. A $2K \times 2K$ Loral CCD detector used with the

Table 1. The log of NES observations of rapidly rotating HgMn stars. Columns give the HR and HD numbers of the target stars, heliocentric Julian Date for the middle of exposure, the length of exposure, and the signal-to-noise ratio achieved for the spectral region around the Hg II 3984 Å line.

HR	HD	HJD-2400000	$T_{\rm exp}$ (min)	S/N
1079	21933	53 223.506	50	290
1185	23950	53 218.519	55	370
1445	28929	53 215.532	60	330
1484	29589	53 219.548	40	330
1576	31373	53 224.523	60	290
8723	216831	53 216.520	40	510
		53 218.432	40	470

NES spectrograph allowed us to record 22 echelle orders with complete wavelength coverage of the 3495–4190 Å region and with a spectral resolving power of $\lambda/\Delta\lambda = 36500$.

The software package REDUCE (Piskunov & Valenti 2002) was used for the optimal extraction of the NES spectra. A wavelength scale with an internal accuracy of 50–70 m s⁻¹ was established by means of a 2-D wavelength calibration procedure which made use of ≈600 ThAr lines in all echelle orders. Provisional normalization of the spectra was performed by fitting a smooth function to the line-free spectral regions. This procedure is not applicable to the echelle orders containing wide hydrogen Balmer lines. Continuum in these regions was instead adjusted in such a way that the observed hydrogen line wings would match synthetic spectra computed as described in Sect. 3.

For the employed CCD detector and spectral resolution of our observations the instrumental profile of the spectrograph is somewhat oversampled (4.4 pixel/resolution element). This allowed us to reduce the pixel sampling of the spectra by a factor of 2, which increased the S/N ratio without compromising resolution. The signal-to-noise ratio of the resampled spectra lies in the range of 290–510 for the spectral region containing the Hg II 3984 Å line.

The summary of our spectroscopic observations of HgMn stars is given in Table 1.

3. Spectrum synthesis calculations

To probe the structure of mercury distribution on the surfaces of HgMn stars we had to develop an objective method for characterizing deviation of the observed profile of the resonance Hg II line at λ 3984 Å from the basic rotational profile. We chose to compare the observed spectra with the theoretical spectrum synthesis computation performed under assumption of a homogeneous Hg abundance distribution.

The colours in the Strömgren photometric system were extracted from the $uvby\beta$ catalogue of Hauck & Mermilliod (1998) and were used to determine atmospheric parameters, $T_{\rm eff}$ and $\log g$, with the help of two widely used photometric calibrations (Moon & Dworetsky 1985; Napiwotzki et al. 1993) implemented in the TEMPLOGG code (Rogers 1995). For all

Table 2. Atmospheric parameters and other characteristics of the rapidly rotating HgMn stars included in our study. Columns give the HR number of the program stars, effective temperature and surface gravity obtained from the Strömgren photometric colours using calibrations of Moon & Dworetsky (1985) and Napiwotzki et al. (1993), $T_{\rm eff}$ and $\log g$ adopted in the present paper, Hipparcos parallax, and projected rotational velocity. The last three columns report inferred abundances of Si, Y, and Hg. The latter parameter corresponds to the optimum fit of the Hg II line wings.

HR	Moon & Dworetsky (1985)		Napiwotzki et al. (1993)		Adopted		$v_e \sin i$	π	$\log N/N_{\rm tot}$		
1110	$T_{\rm eff}$ (K)	$\log g$	$T_{\rm eff}$ (K)	$\log g$	$T_{\rm eff}$ (K)	$\log g$	(km s^{-1})	(mas)	Si	Y	Hg
1079	11 948	4.13	12 040	4.07	12 000	4.1	87.6	9.18 ± 0.87	-5.00	-6.60	-6.00
1185	12 892	4.06	13 110	3.97	13 000	4.0	67.0	10.14 ± 0.90	-4.80	-7.50	-5.45
1445	12 885	4.05	12990	3.97	12 900	4.0	56.4	7.00 ± 0.86	-4.40	-7.80	-6.15
1484	14 473	4.29	14763	4.16	14 600	4.2	63.2	9.46 ± 0.78	-4.70	-7.50	-6.80
1576	13 884	4.14	14013	4.03	13 900	4.1	74.6	7.71 ± 0.87	-4.50	-7.50	-6.20
8723	13 057	3.65	13 058	3.56	13 100	3.6	67.1	3.90 ± 0.70	-4.65	-7.30	-6.40

program stars we found consistent atmospheric parameters and adopted effective temperature and surface gravity in between the values given by the two calibrations (see Table 2). The errors in $T_{\rm eff}$ and $\log g$ are estimated to be 200 K and 0.1 dex, respectively. Model atmospheres of the program stars were generated with the ATLAS9 code of Kurucz (1993) assuming zero microturbulence and solar chemical composition.

The spectrum synthesis calculations in this paper were carried out with the help of the SYNTH3 code developed by O. Kochukhov. This program is based on the SYNTH code (Piskunov 1992) and SME package (Valenti & Piskunov 1996). SYNTH3 uses a non-magnetic version of the quadratic DELO radiative transfer algorithm (Socas-Navarro et al. 2000) to compute theoretical intensity spectra on the adaptive wavelength grid for a range of angles between the line of sight and normal to the stellar surface. The disk-integrated flux spectrum is calculated for a given $v_e \sin i$ by summing the Doppler-broadened contributions of different surface annular zones. This spectrum synthesis approach allows us to reach higher precision in modelling the spectra of rapidly rotating stars compared to the convolution of the flux spectra with a Doppler broadening function (Gray 1992) that assumes a linear limb-darkening law.

Numerical procedure for the calculation of the opacity due to the hydrogen Balmer lines implemented in SYNTH3 includes recent developments in the Balmer line broadening theory (Stehlé 1994; Barklem et al. 2000).

The atomic line list used in our study of the HgMn stars was obtained from the VALD database (Kupka et al. 1999). In addition, the line list was complemented by 15 isotope and hyperfine components of the Hg II 3984 Å line based on the data given in Table 3 of Woolf & Lambert (1999). The oscillator strengths of the Hg II line components were recalculated for the terrestrial isotope mixture of Hg (see Table 1 in Proffitt et al. 1999).

3.1. Si II lines

Since all HgMn stars investigated here are characterized by substantial rotation, $v_e \sin i$ is the most important parameter determining the spectral line shapes. Accurate measurements of

the projected rotational velocity were obtained by fitting a short spectral segment containing strong Si II lines at λ 4128.05, 4130.87, 4130.89 Å. The stellar radial velocity, $v_{\rm e} \sin i$, and the silicon abundance were adjusted simultaneously. Occasionally, concentrations of Mn, Ti, and Cr were also modified to obtain a better description of the weak features of these elements blending the Si II lines. Resulting $v_{\rm e} \sin i$ parameter and Si abundance are reported in Table 2. These values are uncertain to approximately $\pm 1~{\rm km\,s^{-1}}$ and $\pm 0.05~{\rm dex}$, respectively.

The fit of the high S/N spectra of HgMn stars in the 4126–4134 Å region is illustrated in Fig. 1. For all 7 observations of 6 stars we are able to obtain a very good description of the Si II line shapes. No distortion of the Si II lines indicative of the surface structures or spectroscopic binarity is detected.

3.2. Hg II line

The resonance line of Hg II at λ 3984 Å was analysed using the $v_{\rm e} \sin i$ value determined from fitting the Si II lines. To achieve a good description of this spectral region, abundances of Hg, Y, and Mn were adjusted simultaneously. Absorption due to the red wing of the hydrogen H ε line was also taken into account. Resulting best-fit synthetic spectra are illustrated in Fig. 2, while inferred abundances of Hg and Y are given in Table 2. The respective internal error bars are approximately 0.1 and 0.3 dex. For HR 1445, HR 1484, HR 1079, and HR 1576 the observed spectra can be reproduced within the error bars with a unique Hg abundance. We note that the double structure visible in the Hg II line of HR 1079 is due to the blending with the unusually strong Y II 3982.59 Å line and is successfully modelled by our theoretical calculation. At the same time, we find that the Hg II line in the spectra of HR 1185 and HR 8723 could not be fitted by assuming a homogeneous surface distribution of mercury. When Hg abundance is chosen to describe the outer line wings, the inner part of the profile is too deep compared to observations. Decreasing abundance to fit intensity in the line core does not produce acceptable results either. It is clear that the overall shape of the Hg II 3984 Å line deviates significantly from the Doppler-broadened profile expected for these two HgMn stars.

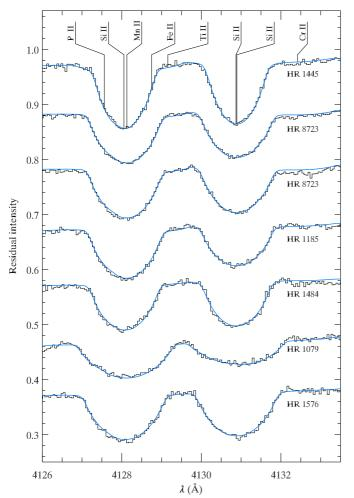


Fig. 1. The spectra of rapidly rotating HgMn stars in the vicinity of the Si $\scriptstyle\rm II$ 4128.05 and 4130.89 Å lines. Observations are shown with histograms, whereas the solid curves correspond to the best-fit synthetic spectra. Stellar spectra are displaced in the vertical direction for display purposes. Two observations of HR 8723 are compared with the same theoretical calculation.

It should be emphasized that the wavelength separation of the isotope components of the Hg II line is considerably smaller than Doppler broadening for $v_e \sin i = 50-70 \text{ km s}^{-1}$; hence, an unusual isotope mixture could not be responsible for the observed line shapes. Our spectrum synthesis calculations demonstrate that, even in the extreme case when the Hg II line contains only the ¹⁹⁶Hg and ²⁰⁴Hg isotope components, a flatbottomed spectral line shape is only seen for $v_e \sin i$ not exceeding $\approx 15 \text{ km s}^{-1}$.

The shallow Hg II line profiles of HR 1185 and HR 8723 bear strong resemblance to the appearance of this line in some of the rotation phases of α And (see Fig. 5 in Adelman et al. 2002). Consequently, the line profile anomalies found for HR 1185 and HR 8723 are interpreted as a signature of an inhomogeneous surface distribution of Hg.

Two observations of HR 8723 separated by 2 days are shown in Fig. 2. The Hg II line profile has clearly changed, whereas the Si II lines (Fig. 1) and all other spectral features are identical within the noise level in the two spectra. This behaviour is strikingly similar to the spectrum variability pattern

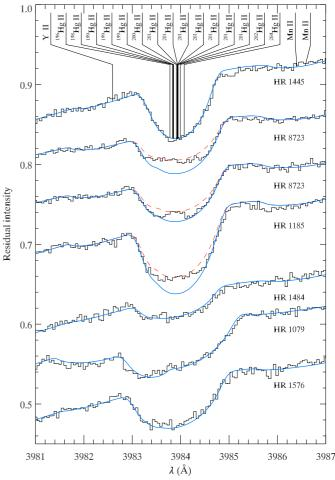


Fig. 2. The resonance Hg II 3984 Å in the spectra of rapidly rotating HgMn stars. Observations are shown with histogram, whereas lines correspond to the best-fit theoretical spectra. The solid curve illustrates the fit of the Hg II line wings. For the spectrum of HR 1185 and two observations of HR 8723 showing anomalous line profile shapes, an additional theoretical spectrum (dashed line) shows an approximate fit of the line cores. The spectra of the HgMn stars are displaced in the vertical direction for display purposes.

of α And and strengthens conclusion that the Hg II line anomalies seen in HR 8723 arise from a spotted distribution of Hg. Thus, we expect the corresponding profile variability to occur with the rotation period of the star.

4. Discussion

Inspired by the recent discovery and mapping of Hg spots in the atmosphere of α And (Adelman et al. 2002), we carried out a high S/N survey of the Hg II 3984 Å line in a carefully chosen group of rapidly rotating HgMn stars. For such objects, Doppler broadening of the stellar spectra allowed us to obtain partial resolution of the stellar surface and to probe possible Hg inhomogeneities. Our observations demonstrate that a spotted Hg distribution is not limited to α And and that it exists in other HgMn stars. With the help of detailed spectrum synthesis calculations, we revealed signatures of an inhomogeneous mercury distribution in two out of six studied stars. Furthermore, for the HgMn star HR 8723 we discover profile

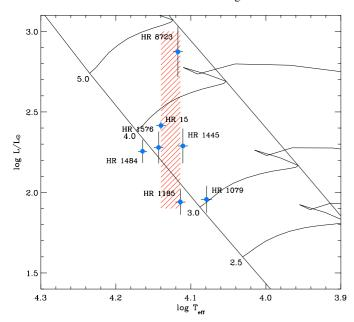


Fig. 3. Effective temperatures and luminosities of rapidly rotating HgMn stars (symbols) are compared with the theoretical evolutionary tracks of Schaller et al. (1992). The shaded area highlights the 13 000–13 800 K $T_{\rm eff}$ range where HgMn stars with an inhomogeneous mercury surface distribution have been found so far.

variability in the Hg II line. These observations establish the existence of a new class of spectrum variable, spotted, apparently non-magnetic, HgMn stars. The three currently known members include α And, HR 1185, and HR 8723.

Precise Hipparcos parallaxes (ESA 1997) reported for the program stars in Table 2 enable us to establish evolutionary status of the HgMn stars investigated here. In Fig. 3 we compare effective temperatures and luminosities of the HgMn stars studied by us and α And (=HR 15, $T_{\rm eff}$ = 13 800 K, Ryabchikova et al. 1999) with the theoretical stellar evolutionary tracks of Schaller et al. (1992). Most of the stars are located close to the zero-age main sequence line and have masses between 3.0 and 4.0 \mathcal{M}_{\odot} . HR 8723 is apparently a more massive and more evolved HgMn star with $\mathcal{M} \approx 4.5 \mathcal{M}_{\odot}$. There seems to be no relation between the stellar age and presence of mercury spots. At the same time, one striking result is that the spotted HgMn stars occupy a relatively narrow range of Teff between 13 000 and 13 800 K. Further observations are required to confirm this intriguing behaviour; but taken at face value, the outcome of our study indicates that Hg spots can only form in the atmospheres of rapidly rotating HgMn stars lying in this limited $T_{\rm eff}$ interval.

The origin of Hg inhomogeneities in the atmospheres of HgMn stars remains a mystery. The standard link between stellar surface structures and magnetic field is doubtful in this case because HgMn stars as a class are known to be non-magnetic (Shorlin et al. 2002). Numerous attempts to detect magnetic field in α And itself (Glagolevskij et al. 1985; Chountonov 2001; Wade et al. 2004) steadily decrease the upper limit on the strength of the possible global field, culminating in the recent unprecedented longitudinal field measurement consistent with zero magnetic field, with an error bar less than 10 Gauss, obtained with the new ESPaDOnS spectropolarimeter at CFHT

by G. Wade and collaborators (private communication). This places a stringent upper limit of a few tens of Gauss on the possible large-scale field, which is well below the equipartition limit for α And.

Furthermore, the high-resolution spectropolarimetric observations by Wade et al. (2004) also place severe constraints on the possible presence of higher-order multipole and tangled fields – a type of magnetic topology that has been successfully detected using identical observational methods in the Dopplerbroadened Stokes V profiles of active stars (Donati et al. 1997). Thus, if we assume that the spotted HgMn stars are magnetic at some low level, their field topology, as well as the origin of magnetism, have to be very unusual and qualitatively different from both global fossil fields of the early-type chemically peculiar stars and complex dynamo-generated magnetic structures found in the active late-type stars. At the same time, these hypothetical magnetic fields of HgMn stars have to possess some degree of global coherency in order to be related to the observed large-scale Hg structures. At the current level of understanding it appears exceedingly difficult to reconcile these contradictory requirements on the field topology. Therefore, we consider a magnetic explanation of the Hg inhomogeneities to be very unlikely.

An alternative interpretation may be related to the possible dynamical instability of the diffusion processes in rapidly rotating HgMn stars. It is not inconceivable that in the narrow range of stellar parameters where Hg spots are found accumulation of this element in the line-forming region becomes extremely sensitive to external perturbations. In this situation a few % reduction of the effective gravitational acceleration at the equators of the HgMn stars with substantial rotation is sufficient to produce the observed pole-to-equator gradient in the Hg concentration. In addition to this axisymmetric effect, a range of hydrodynamical instabilities, possibly related to the rotationally induced mixing of the subphotospheric layers, may inhibit or amplify a buildup of the Hg overabundance in different surface zones, thereby creating a patchy time-dependent horizontal distribution of this chemical element. Detailed theoretical investigations into the Hg diffusion are needed to verify this hypothesis and establish timescales of the possible evolution of Hg distribution. A long-term observational campaign aimed at detecting such changes in the surface Hg maps also appears to be extremely promising both by itself and as a test of predictions of the radiative diffusion theory.

Acknowledgements. We acknowledge resources provided by the Vienna Atomic Line Database (VALD) and the SIMBAD database operated at the CDS, Strasbourg, France.

We also thank the referee, Dr. G. Wade, whose constructive remarks contributed to improvement of this paper.

References

Abt, H. A., Levato, H., & Grosso, M. 2002, ApJ, 573, 359
Adelman, S. J., Gulliver, A. F., Kochukhov, O. P., & Ryabchikova, T. A. 2002, ApJ, 575, 449
Barklem, P. S., Piskunov, N., & O'Mara, B. J. 2000, A&A, 363, 1091

Chountonov, G. 2001, in Magnetic field across the HR diagram, ed. G. Mathys, S. Solanki, & W. Wickramasinghe, ASP Conf. Ser., 248, 385

Donati, J.-F., Semel, M., Carter, B. D., Rees, D. E., & Collier Cameron, A. 1997, MNRAS, 291, 658

ESA 1997, The Hipparchos Catalogue, ESA SP-1200

Glagolevskij, Yu. V., Romanyuk, I. I., Bychkov, V. D., & Najdenov, I. D. 1985, Astron. Lett., 11, 45

Gray, D. F. 1992, The observation and analysis of stellar photospheres (Cambridge, New York: Cambridge University Press), 2nd ed.

Hauck, B., & Mermilliod, M. 1998, A&AS, 129, 431

Kupka, F., Piskunov N., Ryabchikova, T. A., Stempels, H. C., & Weiss W. W. 1999, A&AS, 138, 119

Kurucz, R. L. 1993, ATLAS9 Stellar Atmosphere Programs, CD-ROM No. 13 (Smithsonian Ap. Obs.)

Michaud, G., Charland, Y., & Megessier, C. 1981, A&A, 103, 244 Moon T. T., & Dworetsky, M. M. 1985, MNRAS, 217, 305

Napiwotzki, R., Schoenberner, D., & Wenske, V. 1993, A&A, 268, 635

Panchuk, V. E., Klochkova, V. G., & Najdenov, I. D. 1999, Preprint of the Spec. Astrophys. Obs., No. 135

Piskunov, N. 1992, in Stellar magnetism, ed. Yu. V. Glagolevskij, & I. I. Romanyuk (St. Petersburg: Nauka), 92

Piskunov, N. E., & Valenti, J. A. 2002, A&A, 385, 1095

Pourbaix, D., Tokovinin, A. A., Batten, A. H., et al. 2004, A&A, 424, 727

Proffitt, C. R., Brage, T., Leckrone, D. S., et al. 1999, ApJ, 512, 942 Rogers, N. Y. 1995, Comm. Asteroseismol., 78

Ryabchikova, T. A., Malanushenko, V. P., & Adelman, S. J. 1999, A&A, 351, 963

Schaller, G., Schaerer, D., Meynet, G., & Maeder, A. 1992, A&AS, 96, 269

Shorlin, S. L. S., Wade, G. A., Donati, J.-F., et al. 2002, A&A, 392, 637

Socas-Navarro, H., Trujillo Bueno, J., & Ruiz Cobo, B. 2000, ApJ, 530, 977

Stehlé, C. 1994, A&AS, 104, 509

Strom, S. E., Wolff, S. C., & Dror, D. H. A. 2003, AJ, 129, 809

Valenti, J. A., & Piskunov, N. 1996, A&AS, 118, 595

Vogt, S. S., & Penrod, G. D. 1983, PASP, 95, 565

Wade, G. A., Abecassis, M., Auriere, M., et al. 2004, in Magnetic stars 2003, ed. Yu. V. Glagolevskij, D. O. Kudryavtsev, & I. I. Romanyuk, 108

Woolf, V. M., & Lambert, D. L. 1999, ApJ, 521, 414